

## Concerns on rising trade tensions as country reports widest trade deficit on record

Wednesday, May 15, 2019

## **Highlights**

- Rising trade tensions between the US and China would likely have a more limited effect on Indonesia's domestic economy compared to other ASEAN peers given the country's growth is more domestically driven.
- However, the impact of the trade spat will probably be felt in the monthly trade data as the country reported the widest trade deficit on record in April at US\$2.5bn.
- It would also weigh in on the IDR although multiple pressure points that affected the currency in 2018 are absent this time around.
- The tensions is unlikely to be an immediate concern to Jokowi's plans to develop export oriented industries given that would be a long – term goal and that trade negotiations remain fluid in nature.
- For tomorrow, we expect that Bank Indonesia (BI) would remain on hold as
  it adopts a "wait and see" approach to continue to monitor the uncertain
  trade tensions and the impact it would have on the market.

The recent rise in trade tensions between China and the USA would most likely have a more limited effect on Indonesia's domestic economy compared to other ASEAN peers. The country is not a big trading nation and exports as a part of GDP is much lower compared to other key ASEAN peers (see chart 1). Growth instead is more heavily driven by domestic household consumption (see chart 2). Over the next year or so, even if the trade war escalates into 2020, the country's growth in the short-run could receive a boost from Jokowi's strong drive to further his infrastructure agenda (when he is confirmed as the winner of the presidential race). Jokowi himself also recently stressed for a stimulative 2020 state budget although we cautiously await confirmation of the government's spending plans when the budget is tabled later this year.

However, the rising trade tensions could impact the country's trade deficit, which was the widest on record for April at US\$2.5bn as exports fell by 13.0% yoy. In particular, oil and gas related exports declined by 37.1% yoy, which may be driven by domestic needs. Non-oil & gas manufacturing exports though did fall by 11.5%, which is possibly a reflection of the weaker global environment that can risk being exacerbated by the trade spat. On the import side, the decline in April was slower at 6.6% yoy but it remains to be seen if a fall can continue as the country gradually exhausts its stocks of

Treasury Research
Tel: 6530-8384

Alan Lau
Tel: 6530-5949
AlanLau@ocbc.com



goods. For the near term, a deficit is likely to continue into May especially given the country is entering the festive season.

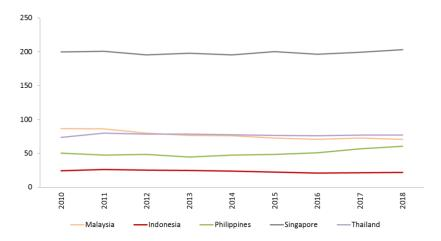
We don't view that the trade tensions to be an immediate concern to any Jokowi drive to develop export orientated industries. Our reasoning is that such a goal would be very long-term in nature and that the trade tensions situation remains very fluid. Any such plan would likely just focus on building the foundations during the next five years, which could include developing the requisite infrastructure or upskilling human capital. After all, The World Bank's (WB) Ease of Doing Business rankings place Indonesia at 73<sup>rd</sup>, behind Malaysia (15<sup>th</sup>), China (46<sup>th</sup>), Thailand (27<sup>th</sup>) and Vietnam (69<sup>th</sup>). Meanwhile, the WB's Human Capital Index puts the country at the third quartile of all countries globally whilst its score at 0.53 is well below the East Asia and Pacific average at 0.61. Jokowi would also require time to gradually make changes to the negative investment list as he takes into account the views of various stakeholders.

Rising trade tensions maybe weighing on the IDR but multiple pressure points that the currency faced in 2018 are also absent currently. Last year, the IDR faced the pressure of a global tightening, being led by the Fed's normalization policy. However, this year, the Fed's dot plots have changed to indicate the policy rate staying on hold. Trade tensions this year though appear at this point to be more elevated than it was in 2018 as Trump sets a one month deadline for China to agree to a deal or face tariffs on the remainder of Chinese goods. The tariffs imposed as discussed may have a negative effect on the trade surplus/deficit, which could be an added pressure on the IDR. That said, the IDR may face the additional pressure of the risk of outflows of the repatriated tax amnesty funds (reported exposure at Rp147tn) once the lock up period expires in 2H 2019. The trade tensions itself can reduce appetite for EM assets, making the country a less attractive option to keep the tax amnesty funds in.

In the immediate short term, the focus would be on Bank Indonesia's (BI) rate decision tomorrow, of which we expect them to stay on hold and adopt a "wait and see" approach. The situation regarding the trade talks at this point still appears very uncertain and the central bank may choose to continue to see how it evolves as they focus on market stability given growth is stable at this juncture.

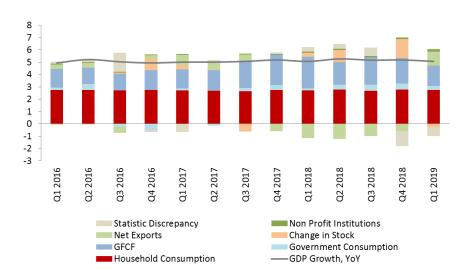


Chart 1: Exports as % of GDP of ASEAN - 5



Source: CEIC, Bloomberg and OCBC

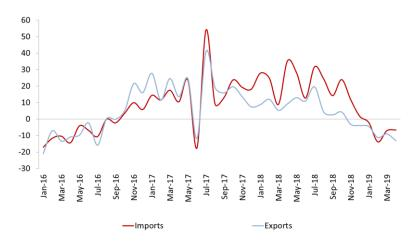
Chart 2: Contributors to GDP Growth, % yoy



Source: CEIC, Bloomberg and OCBC

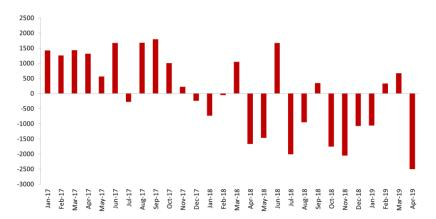


Chart 3: Growth of Imports and Exports, % yoy



Source: CEIC, Bloomberg and OCBC

Chart 4: Monthly Trade Surplus/Deficit, US\$bn



Source: CEIC, Bloomberg and OCBC



This publication is solely for information purposes only and may not be published, circulated, reproduced or distributed in whole or in part to any other person without our prior written consent. This publication should not be construed as an offer or solicitation for the subscription, purchase or sale of the securities/instruments mentioned herein. Any forecast on the economy, stock market, bond market and economic trends of the markets provided is not necessarily indicative of the future or likely performance of the securities/instruments. Whilst the information contained herein has been compiled from sources believed to be reliable and we have taken all reasonable care to ensure that the information contained in this publication is not untrue or misleading at the time of publication, we cannot guarantee and we make no representation as to its accuracy or completeness, and you should not act on it without first independently verifying its contents. The securities/instruments mentioned in this publication may not be suitable for investment by all investors. Any opinion or estimate contained in this report is subject to change without notice. We have not given any consideration to and we have not made any investigation of the investment objectives, financial situation or particular needs of the recipient or any class of persons, and accordingly, no warranty whatsoever is given and no liability whatsoever is accepted for any loss arising whether directly or indirectly as a result of the recipient or any class of persons acting on such information or opinion or estimate. This publication may cover a wide range of topics and is not intended to be a comprehensive study or to provide any recommendation or advice on personal investing or financial planning. Accordingly, they should not be relied on or treated as a substitute for specific advice concerning individual situations. Please seek advice from a financial adviser regarding the suitability of any investment product taking into account your specific investment objectives, financial situation or particular needs before you make a commitment to purchase the investment product. OCBC Bank, its related companies, their respective directors and/or employees (collectively "Related Persons") may or might have in the future interests in the investment products or the issuers mentioned herein. Such interests include effecting transactions in such investment products, and providing broking, investment banking and other financial services to such issuers. OCBC Bank and its Related Persons may also be related to, and receive fees from, providers of such investment products.

This report is intended for your sole use and information. By accepting this report, you agree that you shall not share, communicate, distribute, deliver a copy of or otherwise disclose in any way all or any part of this report or any information contained herein (such report, part thereof and information, "Relevant Materials") to any person or entity (including, without limitation, any overseas office, affiliate, parent entity, subsidiary entity or related entity) (any such person or entity, a "Relevant Entity") in breach of any law, rule, regulation, guidance or similar. In particular, you agree not to share, communicate, distribute, deliver or otherwise disclose any Relevant Materials to any Relevant Entity that is subject to the Markets in Financial Instruments Directive (2014/65/EU) ("MiFID") and the EU's Markets in Financial Instruments Regulation (600/2014) ("MiFIR") (together referred to as "MiFID II"), or any part thereof, as implemented in any jurisdiction. No member of the OCBC Group shall be liable or responsible for the compliance by you or any Relevant Entity with any law, rule, regulation, guidance or similar (including, without limitation, MiFID II, as implemented in any jurisdiction).

Co.Reg.no.:193200032W